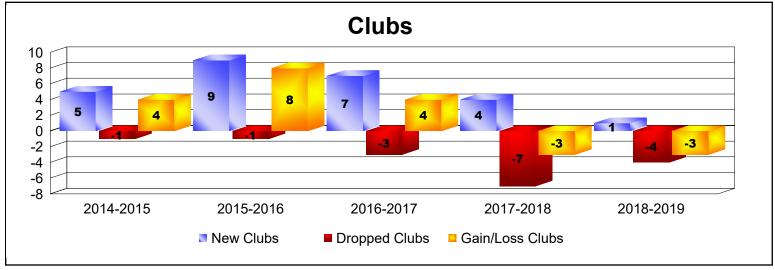
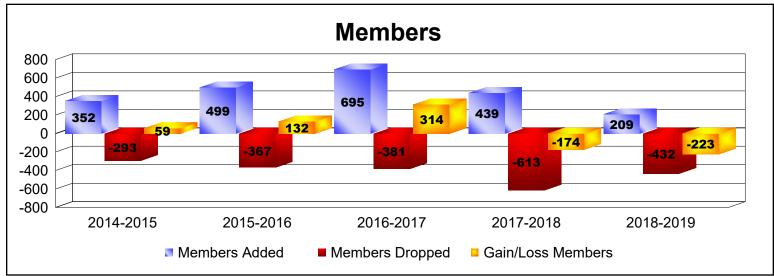
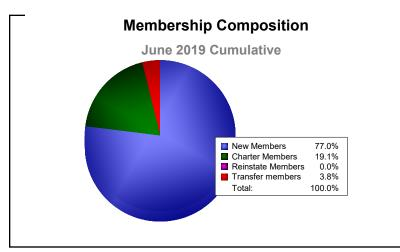
District B 4

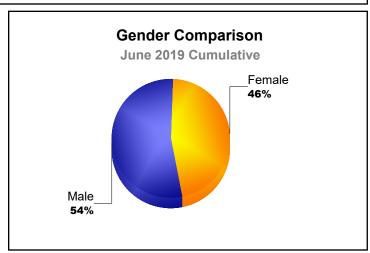
As of June 2019 Cumulative

| Year | New Clubs | Dropped Clubs | Gain/ Loss Clubs | New Members | Charter Members | Reinstate Members | Transfer Members | Total Member Added | Total Members Dropped | Gain/ Loss Members |
|-----------|--------------|------------------|------------------------|----------------|--------------------|----------------------|---------------------|--------------------------|-----------------------------|--------------------------|
| 2014-2015 | 5 | -1 | 4 | 156 | 167 | 27 | 2 | 352 | -293 | 59 |
| 2015-2016 | 9 | -1 | 8 | 216 | 249 | 27 | 7 | 499 | -367 | 132 |
| 2016-2017 | 7 | -3 | 4 | 511 | 162 | 22 | 0 | 695 | -381 | 314 |
| 2017-2018 | 4 | -7 | -3 | 294 | 113 | 24 | 8 | 439 | -613 | -174 |
| 2018-2019 | 1 | -4 | -3 | 161 | 40 | 0 | 8 | 209 | -432 | -223 |
| Average | 5 | -3 | 2 | 268 | 146 | 20 | 5 | 439 | -417 | 22 |









MBR0065 Page 1 of 1 10/23/2019 1:29:18PM